Results from the fourth two week snapshot: March 2021

The NSP Snapshots study aims to identify service use trends and describe service user experiences, needs and outcomes of Victorian Needle and Syringe Programs. This snapshot ran from 22nd February and 7th March.

There were 1841 service contacts in this round that answered the Snapshots survey.

1054 (57%)
Access Health St
Kilda

584 (31%)
North Richmond
Community Health

75 (5%)
cohealth
Braybrook

74 (4%)
Healthworks
Footscray

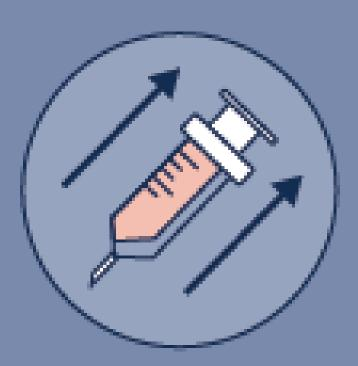
74 (4%)
Star Health
Prahran

Carrington Health Box Hill/CHOPER

1252 clients responded to COVID-19 vaccine acceptability:

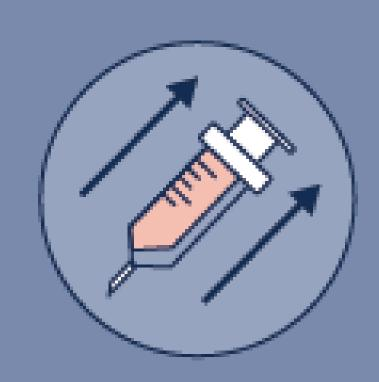
37% said "definitely yes" to receiving the COVID-19 vaccine

20% said
"probably
yes"



18% said
"I'm not
sure yet"

10% said
"probably
not"



16% said
"definitely
not"

Among those reporting that they would "probably not" or "definitely not"(n=317) have the vaccine, the most common reasons were: »



156 (48%)
Vaccine safety
concerns

36 (11%) unnecessary as COVID-19 is not serious for most people

33 (10%) Believe COVID-19 is not real **1164** clients responded to questions about emergency accommodation support due to sleeping rough.

173 (15%) received emergency housing, with 63 clients receiving ongoing support under that scheme



Last drug injected (1187 respondents):



March 2021:


Sept 2020:

Heroin Paris

49%

51%

Methlines



43%

43%

PIEDS



4%

1

190

2%

3% 2%





















Results from the fourth two-week snapshot: March 2021

The NSP Snapshots study aims to identify service use trends and describe service user experiences, needs and outcomes of Victorian Needle and Syringe Programs. This snapshot ran 22nd February and 7th March.

There were 1841 service contacts in this round that answered the Snapshots survey.

1054 (57%) Access Health St Kilda

584 (31%) North Richmond Community Health 75 (5%) cohealth Braybrook

74 (4%) Healthworks Footscray

74 (4%) Star Health Prahran

1252 clients responded to COVID-19 vaccine acceptability:



57% (n=493) said "probably" or "definitely" yes



21% (n=178) said "not sure"



22% (n=192) said "probably" or "definitely" no



57% (n=131) said "probably" or "definitely" yes



12% (n=29) said "not sure"




31% (n=71) said "probably" or "definitely" no



50% (n=27) said "probably" or "definitely" yes



7% (n=<5) said "not sure"



43% (n=23) said "probably" or "definitely" no



51% (n=25) said "probably" or "definitely" yes



8% (n=<5) said "not sure"



41% (n=20) said "probably" or "definitely" no



55% (n=22) said "probably" or "definitely" yes



23% (n=9) said "not sure"




23% (n=9) said "probably" or "definitely" no

Among clients reporting that they would "probably not" or "definitely not"(n=317) have the vaccine, the most common reason for all sites was:




"I'm worried the vaccine is not safe"

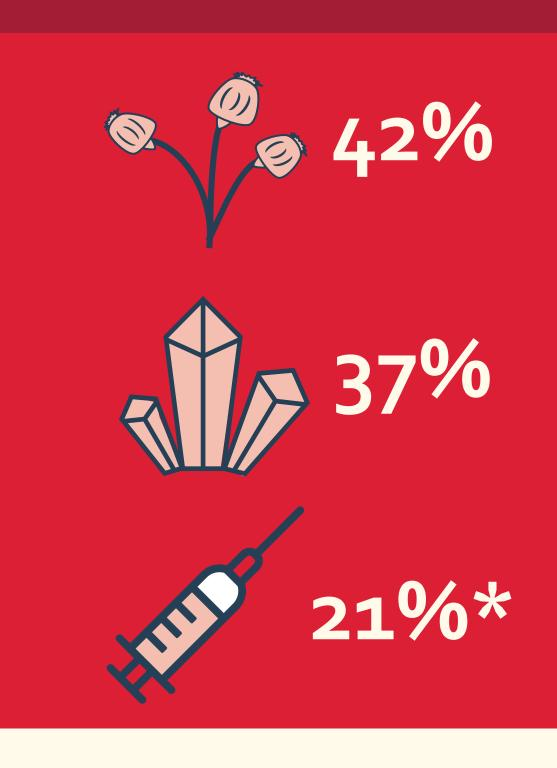
Last drug in ected: *Other: PIEDs, pharmaceuticals, cocaine, MDMA, mixtures





















ACCESS HEALTH ST KILDA

Results from the fourth two-week snapshot: March 2021

The NSP Snapshots study aims to identify service use trends and describe service user experiences, needs and outcomes of Victorian Needle and Syringe Programs. This snapshot ran from 22nd February and 7th March.



Access Health and St Kilda 24/7 Needle and Syringe **Program**



contacts



contacts



contacts



contacts

863 clients responded to COVID-19 vaccine acceptability:



57% (n=493) said "probably" or "definitely" yes



21% (n=178)said "not sure"



22% (n=192) said "probably" or "definitely" no

Among clients reporting they would "probably not" or "definitely not" (n=192) have the vaccine, the most common reason was:



"I'm worried the vaccine is not safe"

784 clients responded to questions about emergency accommodation support due to sleeping rough.


119 (15%) received emergency housing, with 45 clients receiving ongoing support under that scheme




Last drug injected:



March 2021: Sept 2020:



53% 50%



3%

1%

2%

2%







CARRINGTON HEALTH BOX HILL & CHOPER

Results from the fourth two-week snapshot: March 2021

The NSP Snapshots study aims to identify service use trends and describe service user experiences, needs and outcomes of Victorian Needle and Syringe Programs. This snapshot ran from 22nd February and 7th March.





14 contacts



41 contacts



37 contacts


- clients responded to COVID-19 vaccine acceptability:



-% (n=-)
said "probably"
or "definitely" yes



(n=-)
said "not sure"



-% (n=-)
said "probably"
or "definitely" no

Among clients reporting they would "probably not" or "definitely not" (n=-) have the vaccine, the most common reason was:



"I'm worried the vaccine is not safe"

- clients responded to questions about emergency accommodation support due to sleeping rough.

- (-%) received emergency housing, with - clients receiving ongoing support under that scheme



Last drug injected: (n=-)



March 2021: Sept 2020: Hero.

-9⁄₀
35⁰⁄₀

Methlines



61%

-0/0

-9/0

-%

-0/0

- / U

-70 -06







NORTH RICHMOND COMMUNITY HEALTH

Results from the fourth two-week snapshot: March 2021

The NSP Snapshots study aims to identify service use trends and describe service user experiences, needs and outcomes of Victorian Needle and Syringe Programs. This snapshot ran from 22nd February and 7th March.





584 contacts



126 contacts



33 contacts


231 clients responded to COVID-19 vaccine acceptability:



57% (n=131)
said "probably"
or "definitely" yes



12%
(n=29)
said "not sure"



31% (n=71)
said "probably"
or "definitely" no

Among clients reporting they would "probably not" or "definitely not" (n=71) have the vaccine, the most common reason was:



"I'm worried the vaccine is not safe"

223 clients responded to questions about emergency accommodation support due to sleeping rough.

44 (20%) received emergency housing, with 18 clients receiving ongoing support under that scheme



Last drug injected: (n=208)



March 2021: Sept 2020: Heroin



76% 82% Methlines



17%
16%

PIEDS



<5%



<5%

<5%

<5%

0%







COHEALTH BRAYBROOK

Results from the fourth two-week snapshot: March 2021

The NSP Snapshots study aims to identify service use trends and describe service user experiences, needs and outcomes of Victorian Needle and Syringe Programs. This snapshot ran from 22^{nd} February and 7^{th} March.



MARCH 2021

75 contacts



56 contacts



26 contacts


54 clients responded to COVID-19 vaccine acceptability:



50% (n=27)
said "probably"
or "definitely" yes



7%
(n=<5)
said "not sure"



43% (n=23)
said "probably"
or "definitely" no

Among clients reporting they would "probably not" or "definitely not" (n=23) have the vaccine, the most common reason was:



"I'm worried the vaccine is not safe"

55 clients responded to questions about emergency accommodation support due to sleeping rough.

<5 (<5%) received emergency housing, with zero clients receiving ongoing support under that scheme



Last drug injected: (n=54)



March 2021: Sept 2020:

76%

20%

20/0 21% PIEDS



0%

0

0/0

O%0 --0%







HEALTHWORKS FOOTSCRAY

Results from the fourth two-week snapshot: March 2021

The NSP Snapshots study aims to identify service use trends and describe service user experiences, needs and outcomes of Victorian Needle and Syringe Programs. This snapshot ran from 22nd February and 7th March.





contacts



contacts



contacts



contacts


49 clients responded to COVID-19 vaccine acceptability:



51% (n=25) said "probably" or "definitely" yes



8% (n=<5)said "not sure"



41% (n=20) said "probably" or "definitely" no

Among clients reporting they would "probably not" or "definitely not" (n=20) have the vaccine, the most common reason was:



"I'm worried the vaccine is not safe"

50 clients responded to questions about emergency accommodation support due to sleeping rough.

6 (12%) received emergency housing, with <5 clients receiving ongoing support under that scheme




Last drug injected:



March 2021: Sept 2020:





73%

17%



6%







NSP Snapshots Study COHEALTH FOOTSCRAY & BRAYBROOK

Results from the fourth two-week snapshot: March 2021

The NSP Snapshots study aims to identify service use trends and describe service Cohealh user experiences, needs and outcomes of Victorian Needle and Syringe Programs. This snapshot ran from 22nd February and 7th March.



FOOTSCRAY



74 contacts

BRAYBROOK




75 contacts



51% (n=25) said "probably" or "definitely" yes



8% (n=<5) said "not sure"




41% (n=20) said "probably" or "definitely" no



50% (n=27) said "probably" or "definitely" yes



7% (n=<5) said "not sure"



43% (n=23) said "probably" or "definitely" no

Emergency accommodation support due to sleeping rough (n=50)

6 (12%) received emergency housing, with <5 clients receiving ongoing support under that scheme



Among clients reporting they would "probably not" or "definitely not" have the vaccine, the most common reason for both sites was:



"I'm worried the vaccine is not safe"

Emergency accommodation support due to sleeping rough (n=55)




<5 (<5%) received emergency housing, with zero clients receiving ongoing support under that scheme


Last drug injected:



Footscray: Braybrook



73% 76%



17% 20%



6%







